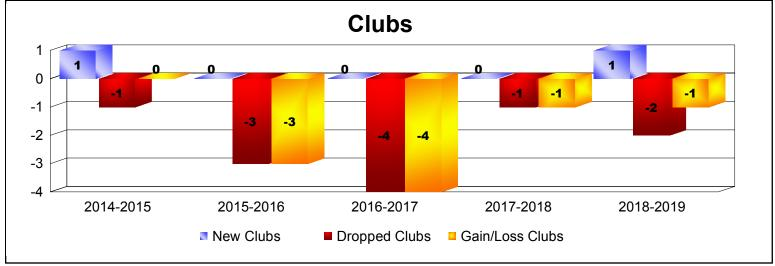
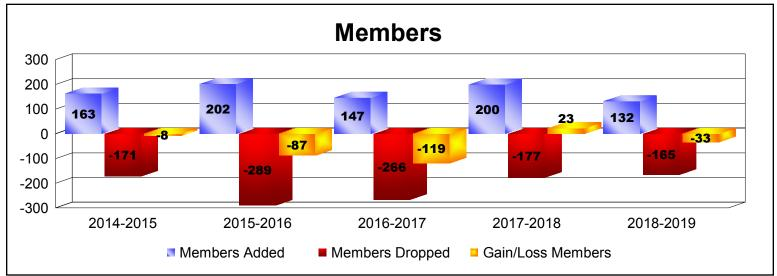
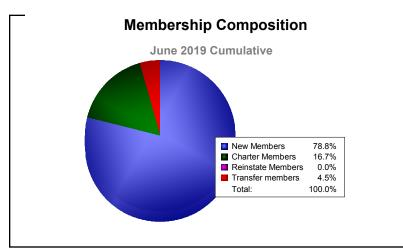
District LA 2

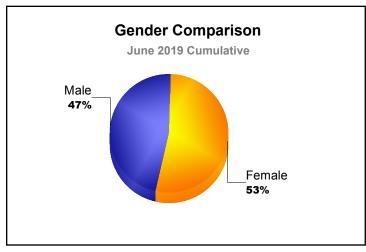
As of June 2019 Cumulative

Year	New Clubs	Dropped Clubs	Gain/ Loss Clubs	New Members	Charter Members	Reinstate Members	Transfer Members	Total Member Added	Total Members Dropped	Gain/ Loss Members
2014-2015	1	-1	0	141	20	1	1	163	-171	-8
2015-2016	0	-3	-3	147	4	51	0	202	-289	-87
2016-2017	0	-4	-4	111	8	16	12	147	-266	-119
2017-2018	0	-1	-1	155	2	40	3	200	-177	23
2018-2019	1	-2	-1	104	22	0	6	132	-165	-33
Average	0	-2	-2	132	11	22	4	169	-214	-45









MBR0065 Page 1 of 1 10/3/2019 3:07:38PM